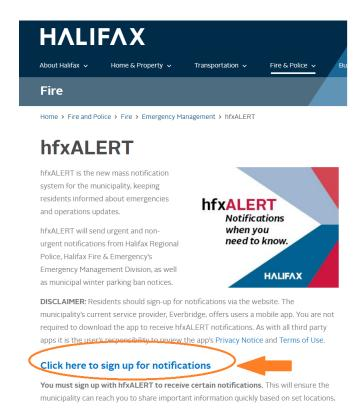
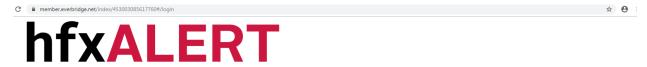
SIGN UP FOR hfxALERT - Step-by-step guide

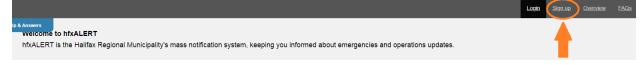
- 1. Go to halifax.ca/hfxALERT on your web browser
 - Scroll down, and click "Click here to sign up for notifications"



- 2. Scroll down, and click "Sign Up"
 - You can also click "Sign Up" from the top, right-hand side of the website



Notifications when you need to know.



3. Create a username

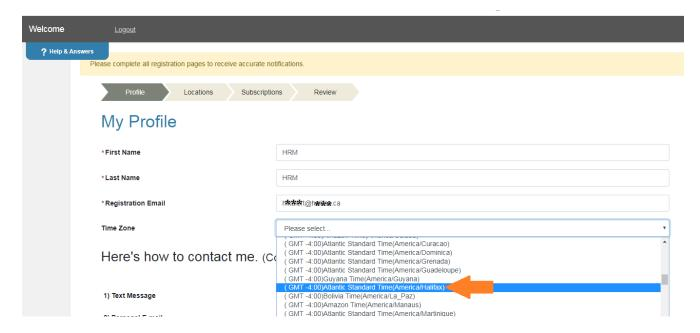
- For first and last name, use "HRM" in both boxes
- Create a password
- Choose a security question and type in your answer
- Fill in a registration email
- Click the check box to accept the terms of use

Click "Create Your Account"

Sign up

Creating a profile takes just a few minutes. Remember your username and password so you can log in and change your information at any time. * Username This field is required. Usernames must be a minimum of 4 acceptable characters. Acceptable characters are: uppercase and lowercase letters, numbers, period, dash (-), underscore (_), and at symbol (@). No other characters or symbols are permitted at this time. * First Name * Last Name * Password Password must be at least 8 characters long and contain at least one letter and one number. Special characters are limited to: ! @ * Confirm Password * Security Question What is the city or town of your birth? * Answer * Registration Email ☐ I accept the <u>Terms of Use</u> Create Your Account >

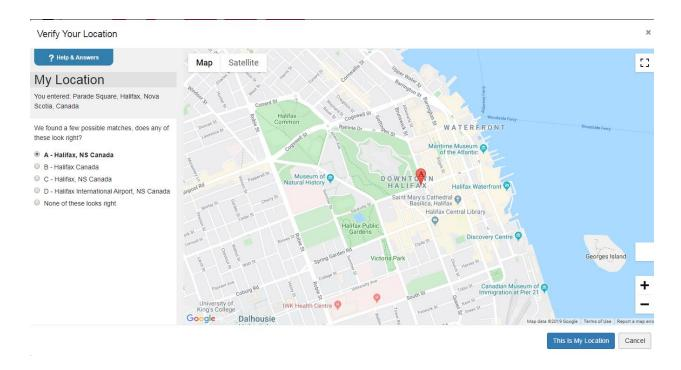
- 4. Select the timezone GMT -4:00 Atlantic Standard Time (America/Halifax)
 - Input all contact information where you would like to be reached by hfxALERT.



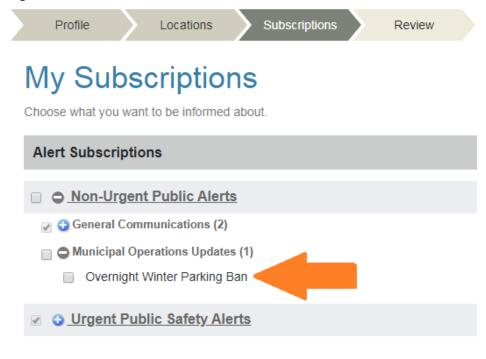
5. Input a Location

- Location name can be "Location 1" or "Location 2", etc.
- Fill in the address (i.e. your home, work, etc.)
- Verify the address, then click "This is my location" if it is correct.

Profile Locations Subsci	riptions Review
My Locations We will use the location information you provide to information.	form you about events taking place in your area.
Add a Location	
* Location Name	
* Country	Canada
* Address	
Apt/Suite/Unit	
City	
State/Province	
Postal Code	
	Verify This Address



- 6. Select the alert types you would like to register for.
 - Please note that to receive winter parking ban notices you must click the check box for "Non-Urgent Public Alerts"



Save & Continue >

7. Review your information and click "Finish". You are now registered for hfxALERT.

Review the information you entered

You will be able to edit it any time. My Profile Edit My Subscriptions Username: test_HRM Alert Subscriptions First Name: HRM Non-Urgent Public Alerts > General Communications Last Name: HRM Registration Updates Registration Email: 常始的10向指标数.ca Communications System Testing Non-Urgent Public Alerts > Municipal Operations Updates Time Zone: America/Halifax Overnight Winter Parking Ban Urgent Public Safety Alerts > Weather Related Incidents Evacuation Orders All is Safe and Clear My Locations Edit Urgent Public Safety Alerts > Threats Active Crime Scene My Location: Parade Square All is Safe and Clear Criminal Investigation Canvassing

NOTE: If you're having trouble, try switching your browser to Google Chrome.