Information Item #2 Board of Police Commissioners

July 12, 2023



Halifax District RCMP

Semi-Annual Crime Statistics

January to June 2023





Prepared by Kallie Garnett

Environmental Scan

General

I am pleased to share the following overview of the first six months of 2023. This dynamic period reflects service throughout HRM as the RCMP management team continues to reset. Of special note, the Tanatallon wildfires placed unique demands upon all first responders. I want to acknowledge the many that were impacted (lost homes and who were displaced) while at the same time, pay respect to those who stepped up in every level of governance, the volunteers, and first responders who rallied during this time. The RCMP would be pleased to answer any questions.

Persons Crime

- Persons Crime accounted for 17% of total Criminal Code in the first half of 2023, an increase of 1% when comparing the same period in 2022
- Assaults (all types) represent 95% of the total Persons Crimes and were the main contributor to the increase when comparing the first half of 2022 to the same period in 2023
- Robberies have doubled from 8 to 16 since 2021
- Homicides and Attempted Murders have decreased from 2021, remaining the same for the last two years at 0 and 1 respectively

Property Crime

- Property Crime accounted for 44% of the total Criminal Code in the first half of 2023, a decrease of 2% when comparing the same period in 2022
- Break and Enters increased 25%, when comparing the first half of 2022 to 2023, by a total of 22 events
- Theft of Motor Vehicle increased by 13 events from 49 to 62 when comparing the first half of 2022 to the same period in 2023
- Theft Under decreased 12%, or 87 events when comparing the first half of 2022 to the same period in 2023.
- Frauds increased 35% when comparing the first half of 2022 to 2023, by a total of 81 events

Criminal Other

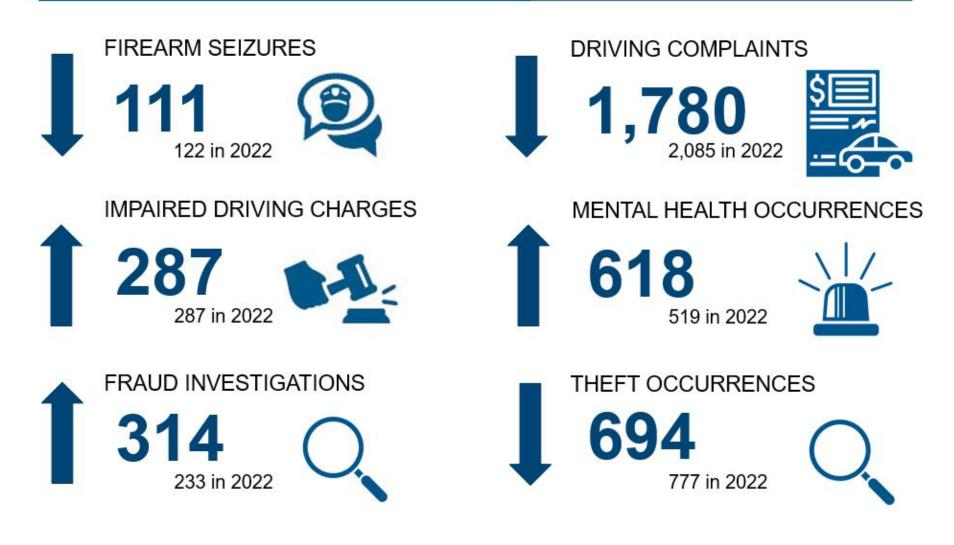
- The Criminal Other category accounted for 39% of the Total Criminal Code in the first half of 2023, an increase of 1% when comparing the same period in 2022
- Offensive Weapons increased by 3 events from 31 to 34 when comparing the first half of 2022 to 2023



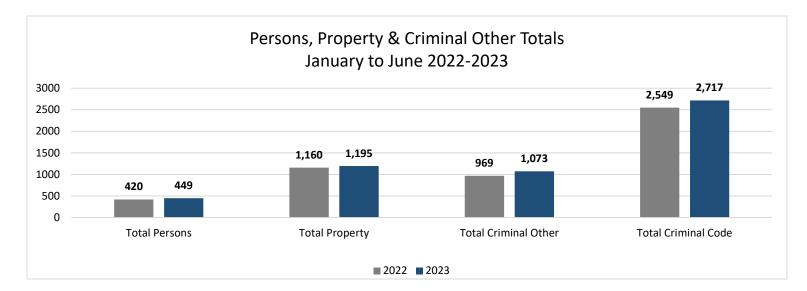


Areas of Interest

JANUARY TO JUNE 2023



Crime Statistics Overview



Total Criminal Code Breakdown by Category

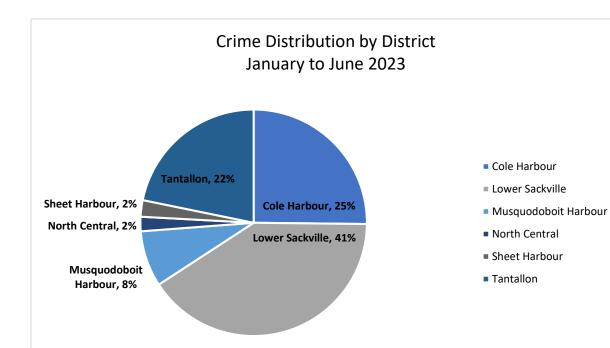
January to June Three Year Comparison

	2021	2022	2023
Persons Crime	18%	16%	17%
Property	42%	46%	44%
Criminal Other	40%	38%	39%
Total Criminal Code	2,188	2,549	2,717





Crime Distribution by District



•	
	1000 M

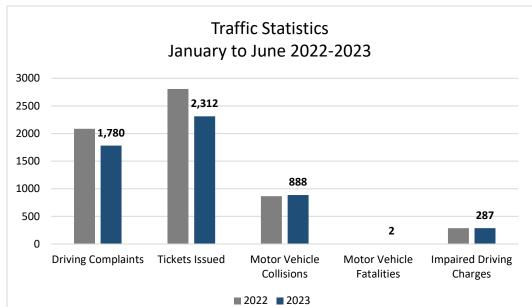
District	Persons Crime	Property Crime	Criminal Other	Total	Percentage of Total
Cole Harbour	113	301	270	684	25%
Lower Sackville	198	463	443	1,104	41%
Musquodoboit Harbour	28	119	70	217	8%
North Central	9	28	19	56	2%
Sheet Harbour	9	18	37	64	2%
Tantallon	92	266	234	592	22%
	449	1,195	1,073	2,717	100%

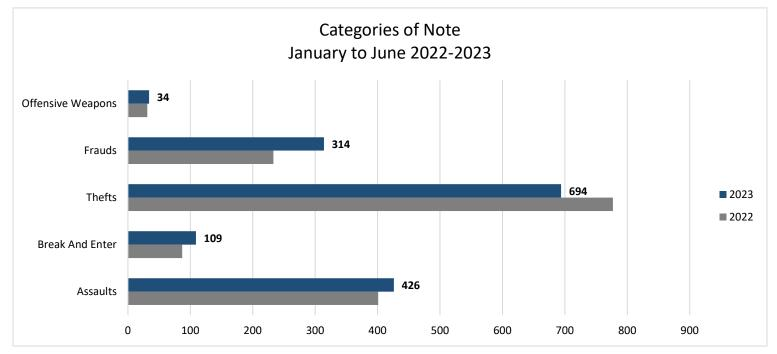
As a result of the Tantallon wildfire a number of community members were displaced from their homes. No significant increase of victimization to those affected was noted.



Areas of Interest









Halifax District RCMP Bi-Annual Crime Statistics January 1st to June 27th, 2023

January 1st to June 27th, 2023							
			202	2022-2023			
	.lan	January to June			Comparison		
Halifax District	2021	2022	2023	#	%		
	2021	2022	2023	#	70		
PERSONS							
Homicide	1	0	0	0	0.00		
Attempted Murder	4	1	1	0	0.00		
Robbery	8	14	16	2	14.29		
Assaults	374	401	426	25	6.23		
All Others	7	4	6	2	50.00		
TOTAL	394	420	449	29	6.90		
PROPERTY							
Break And Enter	85	87	109	22	25.29		
Theft Motor Vehicle	48	49	62	13	26.53		
Theft > 5000	20	27	31	4	14.81		
Theft < 5000	522	750	663	-87	-11.60		
Have Stolen Goods	8	14	16	2	14.29		
Frauds	227	233	314	81	34.76		
TOTAL	910	1160	1195	35	3.02		
	••••			•••	0.01		
CRIMINAL OTHER							
	0	0	4	1	100.00		
Morals	0	0	1	1	100.00		
Offensive Weapons	21	31	34	3	9.68		
Other Criminal Code	863	938	1038	100	10.66		
TOTAL	884	969	1073	104	10.73		
TOTAL CRIMINAL CODE	2188	2549	2717	168	6.59		
FEDERAL							
General	19	15	11	٨	-26.67		
				-4			
Drugs	29	30	24	-6	-20.00		
TOTAL	48	45	35	-10	-22.22		
PROVINCIAL							
	700	044	0.40	474	04.00		
General	700	811	640	-171	-21.09		
Liquor	15	21	21	0	0.00		
Traffic	2635	2808	2312	-496	-17.66		
TOTAL	3350	3640	2973	-667	-18.32		
TRAFFIC & COLLISION							
Criminal Code	208	164	198	34	20.73		
Collisions	800	867	888	21	2.42		
Fatalities	2	1	2	1	100.00		
	115	136	136	0	0.00		
Injured	110	150	150	U	0.00		



Chief Superintendent J. Christie

District Policing Officer Halifax District Royal Canadian Mounted Police



