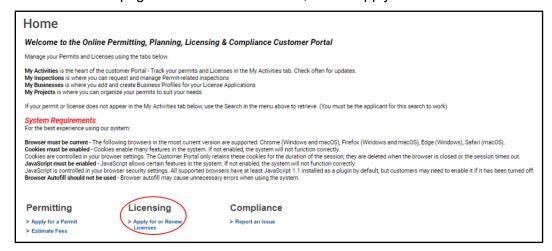
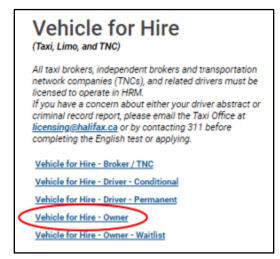
Vehicle for Hire – Taxi Owner Application

An Owner's License is required for a Taxi, Accessible Taxi, or Limousine.

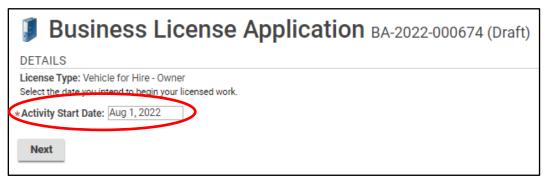
1. From the Home page of the Customer Portal, select Apply for or Renew Licenses.



2. Under Vehicle for Hire, select the Vehicle for Hire – Owner license type.



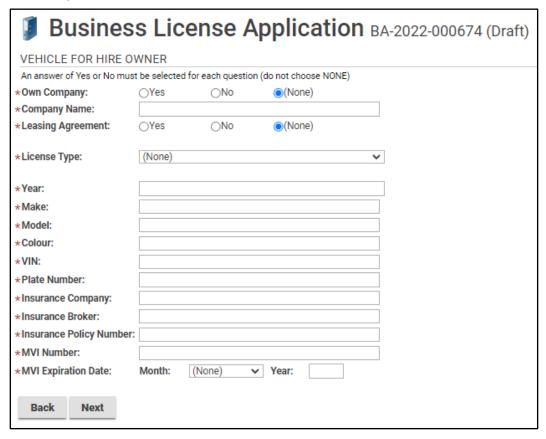
3. Enter the requested Activity Start Date.



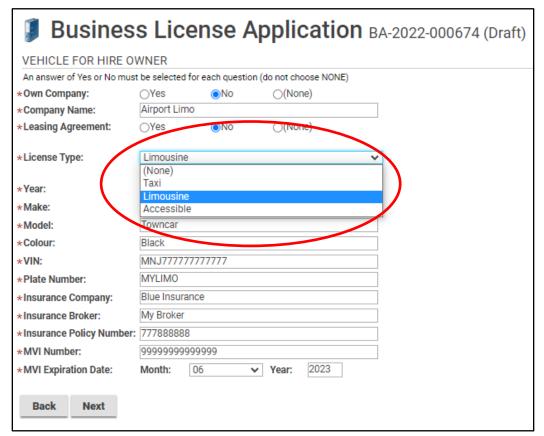
4. Choose an Existing Business or create a New Business (for more information on this process see the job aide).




5. Enter the information related to the vehicle itself as well as the company the vehicle will be driving for.



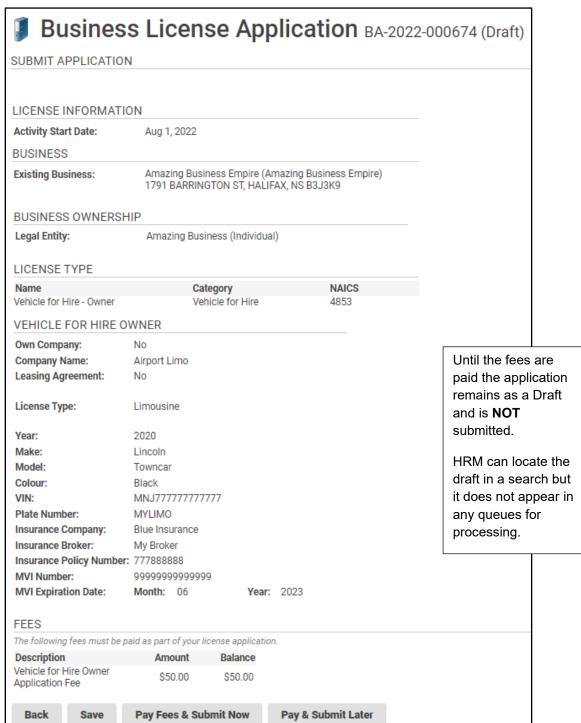
Select the License Type.



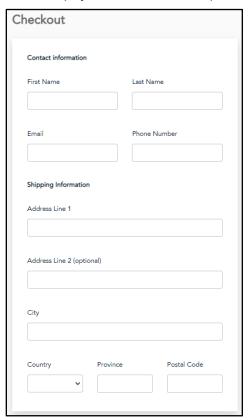
6. The required documents will be updated depending on the type of license and then must be uploaded. For more information see the job aide on uploading documents.

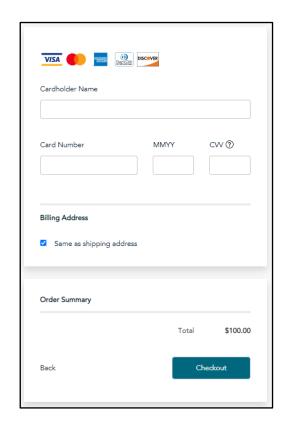


7. A summary of the application is next and allows for payment of fees.



8. Next the payment method is required.





9. Confirmation of the application submission is provided along with the Application Number. <u>Click here</u> to view the overview of the application.

